

# ANNUAL REPORT MORGUARD CORPORATION

TAKING DECISIVE ACTION TOGETHER

The selected annual financial information in the 2019 Annual Report highlights certain key metrics for the Company. As a result, this report should be read in conjunction with the Company's consolidated financial statements for the year ended December 31, 2019, related Management's Discussion and Analysis (MD&A) and the Annual Information Form. These documents are available on the Company's website at www.morguard.com. All continuous disclosure documents required by securities regulators are also filed on the System for Electronic Document Analysis and Retrieval (SEDAR) and can be accessed electronically at www.sedar.com.

### NON-IFRS MEASURES

The Company's consolidated financial statements are prepared in accordance with International Financial Reporting Standards (IFRS). The following measures, net operating income (NOI), funds from operations (FFO) and normalized FFO (collectively, the "non-IFRS measures") as well as other measures discussed elsewhere in the 2019 Annual Report, do not have any standardized meaning prescribed by IFRS and are not necessarily comparable to similar measures presented by other reporting issuers in similar or different industries. The Company uses these measures to better assess the Company's underlying performance and financial position and provides these additional measures so that investors may do the same. Details on non-IFRS measures are set out in the Company's MD&A for the year ended December 31, 2019 and are available on the Company's profile on SEDAR at www.sedar.com.



# FELLOW SHAREHOLDERS

The 2019 annual report for Morguard Corporation showcases another year of solid performance for the Company, with gains in all areas of the business. I believe the reason we perform consistently well year after year comes from our ability to take decisive action together throughout our North American network. Morguard has a team of real estate professionals with the in-house skills, knowledge and experience to act quickly and collaboratively on viable opportunities in Canada and the United States.

In 2019, we continued our commitment to a strong and diversified portfolio of real estate assets. We made acquisitions totalling approximately \$330 million, including office properties in Ottawa and in Mississauga as well as a residential property in Chicago. We also undertook a number of development projects, including the redevelopment of East York Town Centre in Toronto, The Centre in Saskatoon, Parkland Mall in Red Deer, the 60 Bloor Street West retrofit in Toronto, and a master plan entitlement for Connect Bonnie Doon in Edmonton.

In addition, one of our primary business strategies is to increase the value of our managed properties through reinvestment. Ongoing capital improvements, enhanced property management, leasing and tenant services, as well as environmental sustainability initiatives have all contributed to increased tenant occupancy and rental income. As of December 31, 2019, the total value of our assets under management was \$21.3 billion, and normalized funds from operations increased by 4.8%.

As one of Canada's largest integrated real estate companies, Morguard has the infrastructure, assets, in-house talent, reach, scale and financial strength to take advantage of multiple investment and development opportunities throughout North America. We're well positioned to grow investor value over the long term.

Once again, I wish to express my thanks to the management team, employees and directors of Morguard, and most important, our shareholders, all of whom are part of Morguard's success in taking decisive action together.

Sincerely,

K. RAI SAHI Chairman and Chief Executive Officer



Morguard is a tightly integrated interdisciplinary network of real estate professionals with deep experience in the North American market. Using our skills, diverse asset classes, financial strength and entrepreneurial drive balanced with institutional governance, we take decisive action with every opportunity. We are personally invested in the Company, and take a

## KNOWLEDGE

ASSET MANAGEMENT

LEASING

OPERATIONS

DEVELOPINIE

MARKETING ACC



simultaneously conservative and opportunistic approach to investment. We nurture solid relationships with our lenders, tenants, employees and partners to develop, manage and invest. As a result, we have the breadth, reach, knowledge and scale to grow and protect the value of our holdings for all stakeholders.



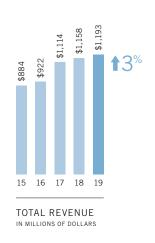
# OUR 2019 PERFORMANCE STRONG FINANCIAL RESULTS

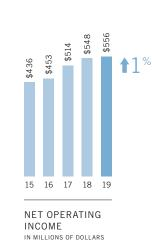
Our philosophy remains proven: prudent capital management, opportunistic investing and proactive property management helps fuel enhanced investor value. As a result, we once again experienced strong financial performance in 2019.

### REVENUE AND EARNINGS

Our revenue and earnings for 2019 were strong, resulting in an overall 3.0% increase in revenue. We also experienced increases in NOI as well as normalized FFO – the combined results of our efforts in acquisitions, development and asset management.

Total revenue increased by \$35.1 million to \$1.2 billion for 2019. NOI increased by \$8.2 million (or 1.5%), to \$556.2 million for 2019. Normalized FFO increased by \$10.4 million to \$228.1 million for 2019, representing a 4.8% increase, and normalized FFO per common share increased by \$1.17 to \$20.21 per common share for 2019, compared to \$19.04 per common share for 2018.







Performance Court, Ottawa, ON





### FINANCIAL HIGHLIGHTS

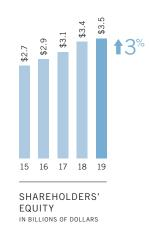
IN THOUSANDS OF CANADIAN DOLLARS, EXCEPT PER COMMON SHARE AMOUNTS

AS AT DECEMBER 31	2015	2016	2017	2018	2019
Total assets	\$8,602,132	\$9,558,078	\$10,111,986	\$11,082,758	\$11,703,084
Indebtedness	\$4,183,810	\$4,778,750	\$4,935,454	\$5,498,668	\$5,919,939
Indebtedness to total assets	48.6%	49.8%	48.8%	49.6%	50.6%
Shareholders' equity	\$2,697,724	\$2,862,812	\$3,082,673	\$3,431,366	\$3,548,906
Number of common shares (in thousands)	11,993	11,929	11,842	11,294	11,283
TSX price	133.00	175.90	179.48	176.01	201.00
Shareholders' equity, per common share	\$224.94	\$239.98	\$260.32	\$303.84	\$314.55
Equity market capitalization	\$1,595,069	\$2,098,311	\$2,125,402	\$1,987,857	\$2,267,883

FOR THE YEARS ENDED DECEMBER 31	2015	2016	2017	2018	2019
Revenue from real estate properties	\$762,033	\$775,746	\$790,535	\$841,497	\$872,223
Revenue from hotel properties	\$46,562	\$66,567	\$237,116	\$237,938	\$245,282
Total revenue	\$883,559	\$921,976	\$1,113,774	\$1,157,878	\$1,192,973
Net operating income	\$435,899	\$453,398	\$513,867	\$547,975	\$556,181
Net income	\$103,520	\$209,924	\$344,367	\$344,058	\$188,796
Funds from operations – basic	\$183,139	\$213,282	\$225,072	\$232,396	\$250,871
Funds from operations per share – basic	\$14.96	\$17.86	\$18.94	\$20.32	\$22.23
Weighted Average Interest Rate	3.91%	3.91%	3.86%	3.87%	3.80%







41 Rue Victoria, Gatineau, QC



### CAPITAL MANAGEMENT

Our prudent capital management philosophy enables us to maintain a healthy debt-to-equity ratio. In 2019, new and refinanced first mortgage debt totalled over \$500 million having a weighted average interest rate of 3.49%, providing additional mortgage proceeds, net of repayments, of \$104.7 million. In January and November 2019, Morguard also completed issuances of \$450 million aggregate principal amounts of Series E and F senior unsecured debentures – \$225 million each – bearing interest rates of 4.715% and 4.204% per annum, respectively, and maturing in 2024.


### RESULTS FOR SHAREHOLDERS

The long-term growth of value in Morguard common shares is reflective of our reinvestment of yearly profits and resulting successes. Over the past 10 years, the compound annual growth rate of Morguard's stock has been 17%. Our annual dividend in 2019 was \$0.60 per common share, paying \$6.8 million to shareholders.





TSX PRICE



Alta at K Station, Chicago, IL

**MULTI-SUITE** RESIDENTIAL OFFICE Action from breadth. Asset diversification/is the hallmark of Morguard.

We own, manage and operate in all real estate asset classes. Our breadth of in-house knowledge in planning, zoning, development and management throughout North America enables us to take decisive action and create value, whatever the investment opportunity.

HOTEL

RETAIL

Morguard Corporation is a real estate investment company listed on the Toronto Stock Exchange (TSX: MRC) with a directly owned real estate portfolio and ownership in two public real estate investment trusts: Morguard REIT (TSX: MRT.UN) and Morguard North American Residential REIT (TSX: MRG.UN).

Morguard also derives income from real estate advisory services offered to major institutional clients, private investors and its public company investments. It also receives revenue from managing equities, fixed income and balanced investment portfolios offered to major institutional clients and private investors under the Lincluden Investment Management Limited (Lincluden) brand.

The Morguard portfolio comprises properties in a wide range of asset classes – multi-suite residences, enclosed regional and unenclosed shopping centres, single- and multi-tenant office buildings, industrial buildings and hotels – located in suburban and urban centres across Canada and the United States. Our real estate revenue is earned through proactive leasing of our properties, in addition to fees from our management services. Our profitability is further optimized by continually focusing on strict control of our operating costs, capital improvements to enhance assets, sustainable property management and enhancing the tenant experience.

ASSETS UNDER MANAGEMENT

\$10.6B OWNED REAL ESTATE

\$5.2B MANAGED REAL ESTATE

\$5.5B MANAGED EQUITIES AND FIXED INCOME

\$21.3B

**INDUSTRIAL** 

Action from reach. Morguard owns, manages and operates properties in vital markets throughout North America. With a reach of more than 200 owned properties across Canada and the United States, our network of interdisciplinary real estate professionals are always ready to take action. Working collaboratively, we identify and seize desirable investment opportunities to further strengthen Morguard for our shareholders.

**6 PROVINCES** 

During the year, occupancy was consistent across all asset classes, supporting Morguard's business objective of generating stable and increasing cash flow through its diversified portfolio of real estate assets. In 2019, our residential properties had 99% and 95% occupancy in Canada and the U.S., respectively. Rental rates in Canada continue to rise with demand outpacing supply. In the U.S., rental rates are also rising in core markets.

**1 TERRITORY** 

Our office portfolio, focused on well-located, high-quality office buildings in major Canadian urban centres, is balanced between single-tenant buildings under long-term lease to government and large national tenants and multi-tenant properties with well-distributed lease expiries, enabling us to benefit from increased rent on lease renewals.

Our retail portfolio includes enclosed full-scale, regional shopping centres that are dominant in their respective markets. As well, our neighbourhood and community shopping centres are primarily anchored by food retailers, discount department stores and banking institutions. Our unenclosed shopping centres continued to perform exceptionally well in 2019.

Our nationwide hotel portfolio is diverse and comprises full and limited service hotels. Our Alberta portfolio, due to a predominantly resource-based economy, does remain a challenge, however, the NOI in the remainder of our hotel portfolio increased by 9.4% in 2019.



**10 STATES** 



Action from knowledge. Our network of real estate professionals work together to identify and take definitive action on opportunities. Experts in acquisitions, investment, leasing, development, marketing, accounting, legal, research and market analysis, Morguard has the skills, knowledge and perspective to quickly analyze and act to grow our portfolio throughout North America.

MARKETING

RESEARCH

### DEVELOPMENT

### DEVELOPMENTS


We are committed to continually improving our real estate portfolio. In 2019, we performed numerous enhancements to our properties, always with a focus on enhancing value for our shareholders as well as our tenants. This is a key business strategy for Morguard: the more we invest in our portfolio, the greater our funds from operations can be, as well as the potential for higher returns in the long run.

### East York Town Centre - Retail - Toronto, ON

By enhancing its tenant mix and services to better serve the needs of the local community, this retail complex is increasing visitor traffic and helping ensure higher occupancy rates. The redevelopment of this centre has consolidated and added services that cater to the surrounding communities.

### 60 Bloor West - Office - Toronto, ON

The recent green retrofit of this office building, located in one of the most vibrant areas in the city, is helping to reduce operating costs while enhancing the asset value. Morguard has undertaken a deep retrofit of this 1970s office building, making significant mechanical and electrical upgrades to reduce energy consumption by more than 25% and achieve a LEED® EB:O&M Gold.






60 Bloor Street West, Toronto, ON



Connect Bonnie Doon – Retail/Multi-Suite Residential – Edmonton, AB The recent rezoning of this major retail hub is unlocking significant value for the property. The entitlement process will result in new residential, commercial and community amenities with upwards of four million square feet of new development leveraging the new Valley Line LRT station that connects Bonnie Doon to downtown.

### The Centre - Retail - Saskatoon, SK

Renovation projects for the shopping centre include a modernization of the interior and exterior of the property, as well as a 29,500 square foot development of a new Cineplex pad. The new Cineplex opened in the fourth quarter of 2019 and the modernization is expected to be complete in 2020.



Marquee at Block 37, Chicago, IL



### ACQUIRED PROPERTIES

In 2019, our real estate acquisitions totalled approximately \$330 million – a continuation of our ongoing strategy of buying newer and diversified assets with high income potential in key markets.

Additionally, Morguard disposed of eight assets in 2019 totalling approximately \$90 million. Dispositions of non-core assets help meet our focus on well-located, newer, higher-earning assets.

### Marquee at Block 37 – Chicago, IL – Multi-suite Residential – \$180M

Morguard North American Residential REIT acquired a 50% interest in this 38-storey luxury downtown apartment building, located in Chicago's Loop, a key market, in December 2019. Morguard Corporation and Morguard North American Residential REIT own the asset on a 50/50 joint venture basis. Morguard Corporation initially invested in Marquee at Block 37 as a development joint venture partner.

### 99 Metcalfe - Ottawa, ON - Office - \$53M

This office building in downtown Ottawa has great access to public transportation, Parliament Hill, the Court House, library and Sparks Street Mall, as well as a number of great restaurants. Its location near other Morguard properties provides management efficiencies and density in a strong market within Canada's capital.

### Mississauga City Centre - Mississauga, ON - Office - \$96M

This four-building office portfolio is now 100% owned by Morguard after the remaining 50% was purchased from a joint venture partner. This well-located destination significantly enhances the Morguard portfolio. The intensification of downtown Mississauga and the Hurontario LRT will provide a range of future development opportunities.



Action from scale. Our Morguard network provides the financial strength and flexibility to take advantage of opportunities across North America. Each entity specializes in a particular real estate focus, with the ability to come together to realize the full potential of an investment opportunity. Morguard has the scale to create greater value.

MANAGED REAL ESTATE

MANAGED EQUITIES AND FIXED INCOME

With a diverse group of entities, Morguard has the ability to realize cash flow from distributions received as well as the advisory services we provide. As our scale has increased, so too has our financial strength, our expertise in real estate, and our ability to work together across the network to identify and act upon desirable investment opportunities across North America.

### 2019 INVESTMENT ACTIVITIES

MORGUARD

Morguard acquired 563,441 units of Morguard Real Estate Investment Trust at a weighted average price of \$11.74 per unit. As a result, Morguard Corporation now owns 58.5% of the outstanding units of Morguard REIT.

During 2019, Morguard acquired 39,807,004 common shares of Temple Hotels Inc. at an average of \$1.63 per common share, and together with the acquisition of the remaining common shares not already owned by Morguard in February 2020, Morguard now owns 100% of the issued and outstanding common shares.





## THE MORGUARD GROUP

\$10.6B REAL ESTATE ASSETS	\$11.1B REVENUE FROM REAL ESTATE	MORGUARD CORPORATION (TSX: MRC) Morguard Corporation is a major North American real estate investment and advisory company. It has extensive retail, office, industrial, hotel and residential holdings owned directly and through its investment in Morguard Real Estate Investment Trust and Morguard North American Residential REIT. Morguard also provides investment and management services to institutional and other investors.
\$2.9B REAL ESTATE ASSETS	58.5% owned by morguard corporation	MORGUARD REIT (TSX: MRT.UN) Morguard Real Estate Investment Trust is diversified with 48 commercial properties in six Canadian provinces comprising retail, office and industrial properties with a total of 8.5 million square feet of GLA.
\$2.9B REAL ESTATE ASSETS	44.8% owned by morguard corporation	MORGUARD NORTH AMERICAN RESIDENTIAL REIT (TSX: MRG.UN) Morguard North American Residential REIT owns a diversified real estate portfolio of 42 multi-suite residential properties consisting of 12,141 residential suites across North America.
\$10.7B THIRD-PARTY ASSETS UNDER MANAGEMENT	\$52.4M FEES FROM ADVISORY SERVICES	MANAGEMENT SERVICES Morguard provides real estate investment and management services to major institutional clients, private investors and our public companies. In 2019, Morguard earned fees from its third-party advisory services offered by Morguard and through our subsidiary, Lincluden

Investment Management Limited.

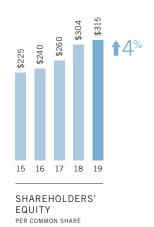


# Etobicoke Wellness Centre, Toronto, ON

# LOOKING FORWARD

Our experience has proven that diversified cash flow leads to stability and strength in equal measure, enabling us to take decisive action in growing value for our shareholders. We believe in the power of flexibility. And because we are not committed to any one asset class or geographic area, we can act upon any viable opportunity and with precision.

To maintain our record of achievement, Morguard will continue its strategy of buying undervalued assets, then focusing on leasing, development and operational improvements. We'll continue to focus on counter-cyclical opportunities. We'll continue to seek long-term growth for shareholders, reinvesting into the Company for them. And, we'll work together, using our strengths to deliver continued future success.



# | 2019 | FINANCIALS

# **BALANCE SHEETS**

IN THOUSANDS OF CANADIAN DOLLARS		
AS AT DECEMBER 31	2019	2018
ASSETS		
Non-current assets		
Real estate properties	\$10,201,283	\$9,645,596
Hotel properties	628,783	666,078
Equity-accounted and other fund investments	248,665	281,464
Other assets	401,501	285,103
	11,480,232	10,878,241
Current assets		
Amounts receivable	80,588	76,879
Prepaid expenses and other	19,096	17,237
Cash	123,168	110,401
	222,852	204,517
	\$11,703,084	\$11,082,758
LIABILITIES AND EQUITY		
Non-current liabilities		
Mortgages payable	\$3,781,668	\$3,573,185
Unsecured debentures	846,666	597,697
Convertible debentures	193,503	225,936
Lease liabilities	164,441	9,754
Morguard Residential REIT Units	516,462	417,481
Deferred income tax liabilities	733,786	717,943
	6,236,526	5,541,996
Current liabilities		
Mortgages payable	583,611	789,516
Unsecured debentures	199,778	—
Convertible debentures	—	2,063
Loans payable	33,679	60,309
Accounts payable and accrued liabilities	242,673	234,916
Bank indebtedness	101,100	225,160
	1,160,841	1,311,964
Total liabilities	7,397,367	6,853,960
EQUITY		
Shareholders' equity	3,548,906	3,431,366
Non-controlling interest	756,811	797,432
Total equity	4,305,717	4,228,798
	\$11,703,084	\$11,082,758
	φ11,7 03,00 <del>4</del>	ψ11,002,700

# STATEMENTS OF INCOME

IN THOUSANDS OF CANADIAN DOLLARS, EXCEPT PER COMMON SHARE AMOUNTS

2019 \$872,223 245,282 	(57,160) (126,076) (180,488)
245,282 (186,656) (58,167) (126,773) (189,728) 556,181 52,401 17,294 5,773	237,938 17,250 (184,986) (57,160) (126,076) (180,488)
	17,250 (184,986) (57,160) (126,076) (180,488)
(58,167) (126,773) (189,728) 556,181 52,401 17,294 5,773	(184,986) (57,160) (126,076) (180,488)
(58,167) (126,773) (189,728) 556,181 52,401 17,294 5,773	(57,160) (126,076) (180,488)
(58,167) (126,773) (189,728) 556,181 52,401 17,294 5,773	(57,160) (126,076) (180,488)
(126,773) (189,728) 556,181 52,401 17,294 5,773	(126,076) (180,488)
(189,728) 556,181 52,401 17,294 5,773	(180,488)
556,181 52,401 17,294 5,773	(180,488) 547,975
52,401 17,294 5,773	547,975
17,294 5,773	
17,294 5,773	
17,294 5,773	62,096
5,773	10,947
· · · · · · · · · · · · · · · · · · ·	5,400
	78,443
230,895	210,464
94,129	92,665
3,800	3,698
27,902	25,342
8,250	6,518
22,923	29,668
387,899	368,355
7,731	167,235
(28,825)	(22,654)
2,835	13,424
(18,259)	158,005
225,491	416,068
11.422	15,216
	56,794
36,695	72,010
\$188,796	\$344,058
\$186,939	\$319,851
1,857	24,207
	\$344,058
\$188,796	
\$188,796	
\$16.57	\$27.96
	(28,825) 2,835 (18,259) 225,491 11,422 25,273 36,695 \$188,796 \$188,796 \$188,796 \$188,796

# STATEMENTS OF COMPREHENSIVE INCOME

IN THOUSANDS OF CANADIAN DOLLARS		
FOR THE YEARS ENDED DECEMBER 31	2019	2018
Net income for the year	\$188,796	\$344,058
OTHER COMPREHENSIVE INCOME (LOSS)		
Items that may be reclassified subsequently to net income:		
Unrealized foreign currency translation gain (loss)	(77,743)	112,621
Gain on interest rate swap agreement	_	161
	(77,743)	112,782
Deferred income tax recovery	643	467
	(77,100)	113,249
Items that will not be reclassified subsequently to net income:		
Actuarial gain (loss) on defined benefit pension plans	9,825	(6,721)
Deferred income tax recovery (provision)	(2,472)	1,796
	7,353	(4,925)
Other comprehensive income (loss)	(69,747)	108,324
Total comprehensive income for the year	\$119,049	\$452,382
Total comprehensive income (loss) attributable to:		
Common shareholders	\$121,489	\$420,538
Non-controlling interest	(2,440)	31,844
	\$119,049	\$452,382

# STATEMENTS OF CHANGES IN SHAREHOLDERS' EQUITY

IN THOUSANDS OF CANADIAN DOLLARS

	RETAINED EARNINGS	ACCUMULATED OTHER COMPREHENSIVE INCOME	SHARE CAPITAL	TOTAL SHAREHOLDERS' EQUITY	NON- CONTROLLING INTEREST	TOTAL
Shareholders' equity, January 1, 2018	\$2,785,739	\$189,982	\$106,952	\$3,082,673	\$851,696	\$3,934,369
Changes during the year:						
Net income	319,851	_	_	319,851	24,207	344,058
Other comprehensive income	_	100,687	_	100,687	7,637	108,324
Dividends	(6,842)	_	_	(6,842)	—	(6,842)
Distributions	_	_	_	_	(29,778)	(29,778)
Issuance of common shares	_	—	139	139	—	139
Repurchase of common shares	(87,720)	—	(4,655)	(92,375)	—	(92,375)
Adjustment on adoption of IFRS 9	17,315	(17,315)	—	—	—	—
Change in ownership of Morguard REIT	26,921	—	—	26,921	(53,850)	(26,929)
Change in ownership of Temple Hotels Inc.	312	—	—	312	(2,480)	(2,168)
Shareholders' equity, December 31, 2018	\$3,055,576	\$273,354	\$102,436	\$3,431,366	\$797,432	\$4,228,798
Changes during the year:						
Net income	186,939	_	_	186,939	1,857	188,796
Other comprehensive loss	_	(65,450)	_	(65,450)	(4,297)	(69,747)
Dividends	(6,770)	_	_	(6,770)	_	(6,770)
Distributions	_	_	_	_	(28,029)	(28,029)
Issuance of common shares	_	_	90	90	_	90
Repurchase of common shares	(1,993)	_	(100)	(2,093)	_	(2,093)
Contribution from non-controlling interest	_	_	_	_	15,930	15,930
Change in ownership of Temple Hotels Inc.	(2,498)	_	_	(2,498)	2,449	(49)
Change in ownership of Morguard REIT	6,418	_	_	6,418	(13,034)	(6,616)
Increase in subsidiary ownership interest	_	_	_	_	(15,497)	(15,497)
morease in subsidiary ownership interest						
Tax impact of increase in subsidiary						
· · ·	904	_	_	904	_	904

# STATEMENTS OF CASH FLOWS

IN THOUSANDS OF CANADIAN DOLLARS

IN THOUSANDS OF CANADIAN DULLARS		
FOR THE YEARS ENDED DECEMBER 31	2019	2018
OPERATING ACTIVITIES		
Net income for the year	\$188,796	\$344,058
Add (deduct) items not affecting cash	93,192	(46,610)
Distributions from equity-accounted investments	6,778	4,472
Land held for residential development and sale	(7)	(13)
Additions to development property – inventory		(3,930)
Additions to tenant incentives and leasing commissions	(7,521)	(8,170)
Net change in operating assets and liabilities	1,176	1,597
Cash provided by operating activities	282,414	291,404
INVESTING ACTIVITIES		
Additions to real estate properties and tenant improvements	(391,302)	(425,643)
Additions to hotel properties	(17,876)	(17,029)
Additions to capital and intangible assets	(12,659)	(5,923)
Proceeds from the sale of real estate properties, net	64,653	7,214
Proceeds from the sale of hotel properties, net	1,849	,
Investment in properties under development	(50,045)	(94,498)
Investment in equity-accounted and other fund investments, net	(68,708)	(7,786)
Investment in marketable securities	(87,668)	(41,510)
Increase in mortgages and loans receivable		(82,783)
Decrease in mortgages and loans receivable	_	108,244
Cash used in investing activities	(561,756)	(559,714)
FINANCING ACTIVITIES		
	475 001	477 700
Proceeds from new mortgages	475,981	477,769
Financing costs on new mortgages Repayment of mortgages	(3,275)	(2,797)
Repayments on maturity	(308,293)	(196,704)
Repayments due to mortgage extinguishments	(62,967)	(190,704)
Principal instalment repayments	(110,771)	(109,578)
Principal installient repayments Principal payment of lease liabilities	(110,771) (2,099)	(109,578)
Proceeds from bank indebtedness	380,344	705,255
Repayment of bank indebtedness	(504,404)	(529,745)
Proceeds from issuance of Morguard Residential REIT Units, net of cost	74,528	(525,745)
Proceeds from issuance of unsecured debentures, net of costs	447,575	198,805
Redemption of unsecured debentures		(135,000)
Proceeds from issuance of convertible debentures, net of costs		77,125
Redemption of convertible debentures	(39,636)	(90,998)
Proceeds from construction financing		1,481
Repayment of construction financing		(37,957)
Proceeds from (repayment of) loans payable, net	(22,784)	55,772
Dividends paid	(6,680)	(6,703)
Distributions to non-controlling interest	(27,100)	(29,242)
Contribution from non-controlling interest	15,930	(23,242)
Common shares repurchased for cancellation	(2,093)	(92,375)
Investment in Morguard REIT	(6,616)	(26,929)
Investment in Temple Hotels Inc.	(49)	(2,168)
Increase in subsidiary ownership interest	(8,014)	(2,100)
Decrease (increase) in restricted cash	4,936	(7,733)
Cash provided by financing activities	294,513	248,278
Net insease (decrease) is each during the user	15 171	(20.020)
Net increase (decrease) in cash during the year	15,171	(20,032)
Net effect of foreign currency translation on cash balance	(2,404)	(4,017)
Cash, beginning of year	\$123.168	\$110.401
Cash, end of year	\$123,168	\$110,401

# 2019 PORTFOLIO SUMMARY

# MULTI-SUITE RESIDENTIAL

### CANADA

PROPERTY	CITY	PROV.	OWNERSHIP	OWNERSHIP INTEREST (%)	TOTAL SUITES	OWNERSHIP SUITES	OCCUPANCY (%)
Mayfair Village South	Edmonton	AB	MRC	100	237	237	100
Square 104	Edmonton	AB	MRG	100	277	277	96
Margaret Place 1	Kitchener	ON	MRG	100	472	472	98
Aspen Grove I 1	Mississauga	ON	MRC	95	168	160	100
Aspen Grove II 0	Mississauga	ON	MRC	95	168	160	100
Meadowvale Gardens 1	Mississauga	ON	MRG	100	325	325	98
The Arista	Mississauga	ON	MRG	100	458	458	100
The Elmwoods	Mississauga	ON	MRG	100	321	321	100
The Forestwoods <b>1</b>	Mississauga	ON	MRG	97	300	291	99
The Maplewoods 0	Mississauga	ON	MRG	97	300	291	99
The Valleywoods <b>0</b>	Mississauga	ON	MRG	98	373	366	99
Tomken Place 0	Mississauga	ON	MRG	100	142	142	100
126 Sparks	Ottawa	ON	MRC	100	36	36	n/a
160 Chapel <b>1</b>	Ottawa	ON	MRG	100	370	370	99
Downsview Park Townhomes	Toronto	ON	MRG	100	60	60	98
Leaside Towers ()	Toronto	ON	MRC	100	989	989	98
Rideau Towers I 🛈	Toronto	ON	MRG	90	287	258	99
Rideau Towers II 0	Toronto	ON	MRG	100	380	380	98
Rideau Towers III ()	Toronto	ON	MRG	100	474	474	100
Rideau Towers IV 1	Toronto	ON	MRG	100	400	400	99
Rouge Valley Residence	Toronto	ON	MRG	100	396	396	99
The Bay Club 0	Toronto	ON	MRC	100	293	293	98
The Heathview 28	Toronto	ON	MRC	100	587	587	99
The Colonnade 0	Toronto	ON	MRC	100	157	157	94
Condominium Suites	Toronto	ON	MRC	100	4	4	100
SUBTOTAL					7,974	7,904	99

### CERTIFICATIONS

### U.S.

				OWNERSHIP	ΤΟΤΑΙ	OWNERSHIP	OCCUPANCY
PROPERTY	CITY	STATE	OWNERSHIP	(%)	SUITES	SUITES	(%)
Sunset & Gordon 0	Los Angeles	CA	MRC	59	299	176	n/a
Retreat at City Center 1	Aurora	CO	MRG	100	225	225	94
Settlers' Creek 0	Fort Collins	CO	MRG	100	229	229	95
The Retreat at Spring Park 0	Garland	ТХ	MRG	100	188	188	93
Grand Venetian at Las Colinas 0	Irving	ТХ	MRG	100	514	514	94
Verandah at Valley Ranch 0	Irving	ТΧ	MRG	100	319	319	92
The Georgian Apartments 0	New Orleans	LA	MRG	100	135	135	96
1643 Josephine	New Orleans	LA	MRG	100	116	116	n/a
Greenbrier Estates 0	Slidell	LA	MRG	100	144	144	92
Alta at K Station 19	Chicago	IL	MRC	100	848	848	98
Coast at Lakeshore East 🛙 🕄	Chicago	IL	MRG	51	515	263	95
Marquee at Block 37 🛛 🕘	Chicago	IL	MRC/MRG	100	690	690	92
Briarhill Apartments 0	Atlanta	GA	MRG	100	292	292	96

CERTIFICATIONS

Continued on next page

Equal Housing Opportunity 
LEED Gold 
LEED Silver 
LEED Certified

# MULTI-SUITE RESIDENTIAL

Continued

### U.S.

				OWNERSHIP INTEREST	TOTAL	OWNERSHIP	OCCUPANCY
PROPERTY	CITY	STATE	OWNERSHIP	(%)	SUITES	SUITES	(%)
The Savoy Luxury Apartments <b>1</b>	Atlanta	GA	MRG	100	232	232	95
Barrett Walk Luxury Apartment Homes	Kennesaw	GA	MRG	100	290	290	94
210 Watermark 0	Bradenton	FL	MRG	100	216	216	98
Santorini Apartments	Boynton Beach	FL	MRC	100	226	226	92
Vizcaya Lakes 0	Boynton Beach	FL	MRC	100	126	126	92
Blue Isle Apartment Homes 0	Coconut Creek	FL	MRG	100	340	340	95
2940 Solano at Monterra	Cooper City	FL	MRG	51	252	129	96
Emerald Lake Apartments 1	Lake Worth	FL	MRC	100	338	338	95
Governors Gate I	Pensacola	FL	MRG	100	240	240	98
Governors Gate II 1	Pensacola	FL	MRG	100	204	204	96
Jamestown Estates	Pensacola	FL	MRG	100	177	177	96
Woodcliff Apartment Homes	Pensacola	FL	MRG	100	184	184	95
Woodbine Apartment Homes	Riviera Beach	FL	MRG	100	408	408	95
Mallory Square	Tampa	FL	MRG	100	383	383	93
Village Crossing Apartment Homes ①	West Palm Beach	FL	MRG	100	189	189	95
The Lodge at Crossroads <b>1</b>	Cary	NC	MRG	100	432	432	94
Perry Point Ultimate Apartments	Raleigh	NC	MRG	100	432	432	96
Northgate at Falls Church	Falls Church	VA	MRG	100	104	104	88
The Fenestra at Rockville Town Square	Rockville	MD	MRC/MRG	100	492	492	94
SUBTOTAL					9,779	9,281	95
TOTAL MULTI-SUITE RESIDENTIAL					17,753	17,185	97

CERTIFICATIONS

Equal Housing Opportunity 
LEED Gold 
EED Silver 
LEED Certified

# RETAIL

### CANADA

			OWNER-	OWNERSHIP INTEREST	TOTAL AREA	OWNERSHIP	OCCU- PANCY	
PROPERTY	CITY	PROV.	SHIP	(%)	(SF)	(SF)	(%)	TOP TENANTS
Burquitlam Plaza	Coquitlam	BC	MRT	100	68,000	68,000	98	CIBC, Dollarama, Shoppers Drug Mart
Pine Centre Mall 🛛	Prince George	BC	MRT	100	482,500	482,500	99	B.C. Liquor, Dollarama, Sport Chek, Winners
Shelbourne Plaza	Victoria	BC	MRT	100	57,000	57,000	98	A&W, Scotiabank, TD Canada Trust
Airdrie Co-op Centre	Airdrie	AB	MRT	100	70,000	70,000	100	Co-Op Grocery Store, TD Canada Trust
Airdrie RONA Centre	Airdrie	AB	MRT	100	44,000	44,000	100	Lubexx, Rona, Tim Hortons
Heritage Towne Centre	Calgary	AB	MRT	100	131,000	131,000	100	Ashley Furniture, Dollarama, Perfect Home
Prairie Mall	Grande Prairie	AB	MRC/MRT	100	263,000	263,000	95	Ardene, Dollarama, Marshalls, Urban Planet
Parkland Mall <b>S</b>	Red Deer	AB	MRT	100	444,500	444,500	85	Ardene, Dollarama, GoodLife Fitness, Skechers, Staples, The Keg, Walmart, Winners
The Centre 😉	Saskatoon	SK	MRT	100	518,000	518,000	96	Best Buy, Cineplex, GoodLife Fitness, Sport Chek
Shoppers Mall 🛿	Brandon	MB	MRT	100	361,000	361,000	94	Capitol Theatre, GoodLife Fitness, Sobeys Extra

CERTIFICATIONS

1 BOMA Platinum 2 BOMA Gold 3 BOMA Silver 4 BOMA Bronze 5 BOMA Certified

Continued on next page

# RETAIL

Continued

### CANADA

PROPERTY	CITY	PROV.	OWNER- SHIP	OWNERSHIP INTEREST (%)	TOTAL AREA (SF)	OWNERSHIP AREA (SF)	OCCU- PANCY (%)	TOP TENANTS
	GITT	-	-		,	. ,	. ,	
Charleswood Centre	Winnipeg	MB	MRT	100	123,000	123,000	100	Boston Pizza, Dollarama, Liquor Mart, Safeway
Southdale Centre	Winnipeg	MB	MRT	100	175,500	175,500	94	Bank of Montreal, Dollarama, Walmart
Aurora Centre	Aurora	ON	MRT	100	304,000	304,000	98	Canadian Tire, Cineplex Odeon, Petsmart, Sobeys
Bramalea City Centre 🛛	Brampton	ON	MRC	21	1,421,500	294,500	91	Aritzia, Best Buy, H&M, Hollister, Metro, Sephora
Cambridge Centre 2	Cambridge	ON	MRT	100	719,000	719,000	92	Cambridge Ice Centre, Galaxy, Indigo, Marshalls
Market Square	Kanata	ON	MRT	100	68,000	68,000	100	Bulk Barn, Farm Boy, LCBO, TD Canada Trust
Wonderland Corners	London	ON	MRT	100	46,000	46,000	89	Swiss Chalet, YMCA of Western Ontario
Kingsbury Centre	Mississauga	ON	MRT	100	70,000	70,000	98	Longo's, Shoppers Drug Mart
Hampton Park Plaza	Ottawa	ON	MRT	100	102,000	102,000	100	East Side Mario's, Food Basics, Scotiabank
Home Base	Ottawa	ON	MRT	100	10,000	10,000	-	Vacant
St. Laurent 2	Ottawa	ON	MRT	100	797,500	797,500	97	Hudson's Bay, Intact Financial Corp., Sport Chek
100 Cavell Avenue	Toronto	ON	MRC	100	5,500	5,500	84	Frecles Fox Restaurant, Shop N Go
Centerpoint Mall 3	Toronto	ON	MRC	100	610,000	610,000	98	Canadian Tire, Hudson's Bay, No Frills, Canada Computers & Electronics
East York Town Centre 4	Toronto	ON	MRC	100	327,500	327,500	91	Dollarama, Food Basics, St. Michael's Hospital
The Colonnade	Toronto	ON	MRC	100	101,000	101,000	91	Cartier, Christian Dior, Prada, William Ashley
Yonge & McGill	Toronto	ON	MRC	100	7,500	7,500	77	Amato Pizza, Barburrito, Market Place
Guildwood Village Shopping Centre	Toronto	ON	MRC	100	53,000	53,000	98	Valu-Mart, Bank of Montreal, CIBC, Tim Hortons
Woodbridge Square	Vaughan	ON	MRT	50	112,000	56,000	100	Moose & Firkin, Nations Fresh Foods, Scotiabank
SUBTOTAL					7,492,000	6,309,000	95	

CERTIFICATIONS

BOMA Platinum 
BOMA Gold 
BOMA Silver 
BOMA Bronze 
BOMA Certified

### U.S.

PROPERTY	CITY	STATE	OWNER- SHIP	OWNERSHIP INTEREST (%)	TOTAL AREA (SF)	OWNERSHIP AREA (SF)	OCCU- PANCY (%)	TOP TENANTS
Gonzales Plaza	Gonzales	LA	MRC	100	76,500	76,500	100	Aaron's, Cato, Dollar Tree, Mattress Firm
Southland Mall	Houma	LA	MRC	100	446,500	446,500	69	Encore, H & M, J.C.Penny, Unitech Training
Airline Park Shopping Center	Matairie	LA	MRC	100	53,500	53,500	67	Aaron's, Dollar Tree, Harbor Freight, H & R Block
North Shore Square	Slidell	LA	MRC	100	259,000	259,000	56	At Home, Conn's
Alta at K Station <b>0</b>	Chicago	IL	MRC	100	13,500	13,500	100	Fulton River Dental, River North MRI
Boynton Town Center	Boynton Beach	FL	MRC	100	209,000	209,000	95	Best Buy, Michaels, Target, Total Wine & More
Weeki Wachee Village	Brooksville	FL	MRC	100	82,500	82,500	98	Liquor Depot, Snap Fitness, Tone U, Winn Dixie
Rainbow Square	Dunnellon	FL	MRC	100	124,000	124,000	86	Dollar Tree, Publix, Sherwin Williams
Florida Shores Plaza	Edgewater	FL	MRC	100	79,500	79,500	99	Beall's Outlet, Big B Liquors, Winn Dixie
Lantana Plaza	Lake Worth	FL	MRC	100	245,500	245,500	99	Dollar Tree, Home Depot, Office Depot, Publix
Town & Country Shopping Center	Palatka	FL	MRC	100	196,500	196,500	66	Beall's Outlet, CVS Pharmacy, Dollar Tree, Publix
Westward Shopping Center	West Palm Beach	FL	MRC	100	233,000	233,000	100	Harbor Freight, Haverty's Furniture, Office Depot
SUBTOTAL					2,019,000	2,019,000	82	
TOTAL RETAIL					9,511,000	8,328,000	91	

CERTIFICATIONS

LEED Gold

# OFFICE

### CANADA

			OWNER-	OWNERSHIP INTEREST	TOTAL AREA	OWNERSHIP AREA	OCCU- PANCY	
PROPERTY	CITY	PROV.	SHIP	(%)	(SF)	(SF)	(%)	TOP TENANTS
111 Dunsmuir <b>1</b>	Vancouver	BC	MRT	100	222,000	222,000	100	Stantec Consulting Ltd., Wood Canada Limited
Chancery Place 🛛 🕑	Vancouver	BC	MRT	100	142,500	142,500	100	Boston Pizza, Victoria's Health Inc.
Seymour Place	Victoria	BC	MRT	100	235,500	235,500	100	Ministry of Citizens' Serv.
505 3rd Street SW 🛛 🕑	Calgary	AB	MRT	50	142,000	71,000	75	Bank of China, Morguard Investments Ltd
7315 8th Street NE 🕄	Calgary	AB	MRT	100	19,500	19,500	100	Genesis Land Development Corp.
Centre 810	Calgary	AB	MRT	100	77,500	77,500	80	CIMA Canada Inc, The MI Group Ltd.
Citadel West	Calgary	AB	MRT	100	78,500	78,500	100	CH2M Hill Canada Limited
Deerport Centre 3	Calgary	AB	MRT	100	48,500	48,500	44	Arcardis Canada Inc., Plexina Inc.
Duncan Building 🕄	Calgary	AB	MRT	100	81,000	81,000	100	RCMP
National Bank Building	Calgary	AB	MRT	100	43,500	43,500	100	National Bank of Canada
207 and 215 9th Avenue SW 2 🛛	Calgary	AB	MRT	100	636,500	636,500	99	Engel & Volkers, Obsidian Energy Ltd.
Petroleum Plaza 3 3	Edmonton	AB	MRT	50	304,000	152,000	99	Alberta Infrastructure, Servus Credit Union Ltd.
Scotia Place 2	Edmonton	AB	MRT	20	565,000	113,000	59	Bank of Nova Scotia, Grant Thornton
Keewatin Square	Regina	SK	MRC	100	37,500	37,500	100	Regina Health Region
400 St. Mary 🛛	Winnipeg	MB	MRC	20	137,500	27,500	61	Province of Manitoba, Public Works
444 St. Mary 3	Winnipeg	MB	MRC	20	247,500	49,500	95	Great West Life, Manitoba Superannuation Board
Quinte Consolidated Courthouse	Belleville	ON	MRC	50	173,000	86,500	100	Legal Aid Ontario, Superior Court of Justice
Bramalea City Centre (Office)	Brampton	ON	MRC	21	79,500	16,500	97	Access Employment, SPS Commerce Canada Lt
123 Commerce Valley Drive 🛙 🕑	Markham	ON	MRC	100	204,000	204,000	94	CIBC World Markets Inc., Illumiti Inc.
201 City Centre Drive 🛛 🏾 🕲 🕲 🕮	Mississauga	ON	MRC	100	215,000	215,000	82	BDC, Capservco LP, City of Mississauga,
2920 Matheson East 🛛 🕑	Mississauga	ON	MRC	50	234,000	117,000	78	Bayer Inc., Cogent Canada Inc.
33 City Centre Drive 🛙 🔊 🕲 🛈	Mississauga	ON	MRC	100	213,000	213,000	85	Accenture Inc., CDI College, RBC
55 City Centre Drive 🛛 🏵 👁 🛈	Mississauga	ON	MRC	100	174,000	174,000	77	Morguard Investments Ltd, Trios College, The Keg (2020)
5985 Explorer Drive	Mississauga	ON	MRC	100	135,500	135,500	100	Federal Express Canada Ltd.
77 City Centre Drive 🛙 🏵 🕲 🛈	Mississauga	ON	MRC	100	194,500	194,500	89	Economical Mutual Insurance Company
Creekside Corporate Centre	Mississauga	ON	MRC	100	301,500	301,500	100	TD Bank Financial Group
59 Camelot Drive 3	Nepean	ON	MRC	100	106,500	106,500	100	Her Majesty the Queen
586 Argus Road	Oakville	ON	MRC	100	74,500	74,500	91	Rockstar Games Toronto ULC, Saviour Drugs Ltd
2794 South Sheridan Way	Oakville	ON	MRC	100	36,500	36,500	-	Vacant
131 Queen Street 🕄	Ottawa	ON	MRC	100	329,500	329,500	100	Her Majesty the Queen
301 Laurier Avenue	Ottawa	ON	MRT	50	26,000	13,000	19	Moores The Suit People
350 Sparks Street	Ottawa	ON	MRC	100	173,500	173,500	65	Morguard, Chicken Farmers of Canada
525 Coventry	Ottawa	ON	MRT	100	42,500	42,500	100	Assent Compliance Inc.
99 Metcalfe Street <b>3</b>	Ottawa	ON	MRC	100	157,000	157,000	86	Her Majesty the Queen, International Actuaria
CBC Ottawa Broadcast Centre 🕄	Ottawa	ON	MRC	100	251,500	251,500	100	CBC, Her Majesty the Queen
Green Valley Office Park 🕄	Ottawa	ON	MRT	100	123,000	123,000	75	The Ottawa Hospital, The Ottawa Fertility Centre
Heritage Place 3	Ottawa	ON	MRT	50	216,000	108,000	86	Her Majesty the Queen, The Dominion, Winners
Jean Edmonds Towers	Ottawa	ON	MRC	50	552,000	276,000	100	Her Majesty the Queen
Performance Court 201	Ottawa	ON	MRC	50	370,000	185,000	100	Shopify Inc., CIBC World Markets Inc., KPMG

CERTIFICATIONS

 BOMA Platinum
BOMA Gold
BOMA Silver
BOMA Bronze
BOMA Certified
BOMA Earth
LEED Gold
LEED Silver
National Toby Award Toby Award ① Certificate of Excellence ② Energy Star ③ Bullfrog Powered

# OFFICE

Continued

### CANADA

Toronto Toronto	ON ON	MRC MRC	100 95	156,000 94,000	156,000 89,500	100 81	Etobicoke General Hospital Ancillary Services Ontario Motor Vehicle Industry Council, RBC
Toronto	ON	MRC	32	228,000	74,500	100	No Major Tenants
Toronto	ON	MRT	50	396,000	198,000	100	Harry Rosen, TD Bank, Sephora
Toronto	ON	MRT	100	150,000	150,000	94	Ferring Inc., Investors Group, Versa Systems
Ottawa	ON	MRT	100	111,000	111,000	84	Her Majesty the Queen, Embassy of Kuwait
Ottawa	ON	MRT	50	378,000	189,000	98	Her Majesty the Queen
Ottawa	ON	MRT	100	88,500	88,500	47	Assent Compliance, RJR Innovations, Syglam
CITY	PROV.	OWNER- SHIP	INTEREST (%)	AREA (SF)	AREA (SF)	PANCY (%)	TOP TENANTS
	Ottawa Ottawa Ottawa Toronto Toronto	OttawaONOttawaONOttawaONTorontoONTorontoON	CITYPROV.OWNER- SHIPOttawaONMRTOttawaONMRTOttawaONMRTTorontoONMRTTorontoONMRT	CITYPROV.SHIP(%)OttawaONMRT100OttawaONMRT50OttawaONMRT100TorontoONMRT100TorontoONMRT50	CITYOWNER- PROV.INTEREST SHIPAREA (%)OttawaONMRT10088,500OttawaONMRT50378,000OttawaONMRT100111,000OttawaONMRT100150,000TorontoONMRT50396,000	CITYOWNER- PROV.INTEREST SHIPAREA (%)AREA (SF)OttawaONMRT10088,500OttawaONMRT50378,000189,000OttawaONMRT100111,000111,000OttawaONMRT100150,000150,000TorontoONMRT50396,000198,000	CITYOWNER- PROV.INTEREST SHIPAREA (%)AREA (SF)AREA (SF)PANCY (%)OttawaONMRT10088,50088,50047OttawaONMRT50378,000189,00098OttawaONMRT100111,000111,00084TorontoONMRT100150,00094TorontoONMRT50396,000198,000100

CERTIFICATIONS

BOMA Platinum
BOMA Gold
BOMA Silver
BOMA Bronze
BOMA Certified
BOMA Earth
LEED Gold
LEED Silver
National Toby Award
Certificate of Excellence
Energy Star
Bullfrog Powered

### U.S.

TOTAL OFFICE				10	,041,500	7,665,000	92	
SUBTOTAL					8,500	8,500	88	
Palm Aire	Pompano Beach	FL	MRC	100	8,500	8,500	88	No major tenant listed due to GLA
PROPERTY	CITY	STATE	OWNER- SHIP	OWNERSHIP INTEREST (%)	TOTAL AREA (SF)	OWNERSHIP AREA (SF)	OCCU- PANCY (%)	TOP TENANTS

# INDUSTRIAL

### CANADA

PROPERTY	CITY	PROV.	OWNER- SHIP	OWNERSHIP INTEREST (%)	TOTAL AREA (SF)	OWNERSHIP AREA (SF)	OCCU- PANCY (%)	TOP TENANTS
Capital East Business Centre	Ottawa	ON	MRC	100	243,000	243,000	92	Sleep Country Canada, LCBO, Stericycle
Maple Leaf Foods Dist. Centre 🚺	Puslinch	ON	MRC	59	284,000	167,500	100	Maple Leaf Foods Inc.
1875 Leslie	Toronto	ON	MRT	100	52,000	52,000	100	Goose and Firkin, Poolmaster Canada
2041-2151 McCowan	Toronto	ON	MRT	100	197,000	197,000	86	Every Green International Inc, TuxMat
279 Yorkland	Toronto	ON	MRT	100	18,000	18,000	100	Arz Fine Foods Express Ltd.
285 Yorkland	Toronto	ON	MRT	100	25,000	25,000	100	The Mitchell Partnership Inc.
Industrial Portfolio	Various	Various	MRC	100	479,000	479,000	85	Acklands Grainger, Carquest
TOTAL INDUSTRIAL					1,298,000	1,181,500	90	

CERTIFICATIONS

1 LEED Gold

# HOTEL

### CANADA

In at the Quay     New Westminster     BC     MRC     100     126     126       Acclaim Hold Calgary Argont     Calgary     AB     MRC     70     225     158       Hilton Garden Inn     Edmonton     AB     MRC     100     160     160       Clearwater Residence Hotel – Timberlea     Fort McMurray     AB     MRC     100     150     150       Coctana Residence     Fort McMurray     AB     MRC     100     75     75       Franklin Suite Hotel     Fort McMurray     AB     MRC     100     164     164       Normad Hotel & Suites     Fort McMurray     AB     MRC     100     134     134       Vanage Inna and Suites     Fort McMurray     AB     MRC     100     134     134       Vanage Inna and Suites     Fort McMurray     AB     MRC     100     134     134       Cambridge Rel Dear Hotel & Scoference Camter     Red Ber     AB     MRC     100     124     241       Targing Gardens Minderent Spa Resort Hotel     Moos Jaw					OWNERSHIP INTEREST	TOTAL	OWNERSHIP
Acclaim Hote Calgary Arport     Calgary     AB     MRC     70     225     158       Hiltin Garden Inn     Edmonton     AB     MRC     100     160     160       Clearwater Saudren Ivold     Fort McMuray     AB     MRC     100     150     150       Corton Residence     Fort McMuray     AB     MRC     100     75     75       Fankin Suite Hotel     Fort McMuray     AB     MRC     100     160     160       Namad Hotel & Suites     Fort McMuray     AB     MRC     100     164     164       Variage In and Suites     Fort McMuray     AB     MRC     100     184     134       Variage In and Suites     Fort McMuray     AB     MRC     100     183     183       Days Hotel and Suites     Licydminister     AB     MRC     100     128     128       Cambridge Rd Deer Hotel & Conference Centre     Red Inter     AB     MRC     100     121     118       Mingate by Wyncham Regina     Regina     SK     MRC	PROPERTY	CITY	PROV.	OWNERSHIP	(%)	ROOMS	ROOMS
Hilton Garden Im     Edmonton     AB     MRC     100     160     160     160       Cleawater Suite Residence Hotel – Fort McMuray     AB     MRC     100     65     66     66       Controa Residence     Fort McMuray     AB     MRC     100     75     75       Franklin Suite Hotel     Fort McMuray     AB     MRC     100     160     160       Normad Hotel & Suites     Fort McMuray     AB     MRC     100     164     164       Nartage In and Suites     Fort McMuray     AB     MRC     100     164     164       Days Mateg In and Suites     Fort McMuray     AB     MRC     100     183     83       Days Mateg In and Suites     Loydminister     AB     MRC     100     128     128       Cambridge ReD Potel & Conference Contre     Red Residence     SK     MRC     100     118     118       Tengle Gardens Mineral Spa Resort Hotel     Moose Jaw     SK     MRC     100     116     58       Outryger Marini Markham     ON <td>Inn at the Quay</td> <td>New Westminster</td> <td>BC</td> <td>MRC</td> <td>100</td> <td>126</td> <td>126</td>	Inn at the Quay	New Westminster	BC	MRC	100	126	126
Clarwater Residence Hotel – Timberica     Fort McMurray     AB     MRC     100     66     66       Clearwater Suite Hotel     Fort McMurray     AB     MRC     100     150     150       Contron Residence     Fort McMurray     AB     MRC     100     75     75       Franklin Suite Hotel     Fort McMurray     AB     MRC     100     160     160       Morit Hotel & Suites     Fort McMurray     AB     MRC     100     164     164       Radisson Hotel & Suites     Fort McMurray     AB     MRC     100     134     134       Varitage Inn and Suites     Fort McMurray     AB     MRC     100     83     83       Varitage Red Deer Hotel & Conference Centre     Red Deer     AB     MRC     100     181     181       Temple Cardens Mineral Spa Resort Hotel     Moose Jaw     SK     MRC     100     181     181       Saskatoon Inn & Conference Centre     Saskatoon     SK     MRC     100     170     170       Morate Hotel Marcine L     Lopon	Acclaim Hotel Calgary Airport	Calgary	AB	MRC	70	225	158
Clearwater Suite Hotel     Fort McMurray     AB     MRC     100     150     150       Cortors Residence     Fort McMurray     AB     MRC     100     57     57       Merit Hotel & Suites     Fort McMurray     AB     MRC     100     160     160       Nomad Hotel & Suites     Fort McMurray     AB     MRC     100     164     164       Marit Hotel & Suites     Fort McMurray     AB     MRC     100     183     83       Marisson Hotel & Suites     Fort McMurray     AB     MRC     100     184     184       Variage Inn and Suites     Lloydminster     AB     MRC     100     128     128       Cambridge Red Deer Hotel & Conference Centre     Red Deer     AB     MRC     100     181     181       Wingste Uy Wyndham Regina     Regina     SK     MRC     100     170     170       Residence Inn Marrit Houdon     Noming     MB     MRC     100     100     100     100       Residence Inn Marrit Hotel & Suites     Minsissauga<	Hilton Garden Inn	Edmonton	AB	MRC	100	160	160
Contona Residence     Fort McMurray     AB     MRC     100     57     57       Franklin Suite Hotel     Fort McMurray     AB     MRC     100     160     160       Nomad Hotel & Suites     Fort McMurray     AB     MRC     100     164     164       Radisson Hotel & Suites fort McMurray     Fort McMurray     AB     MRC     100     134     134       Vanage In and Soutes     Fort McMurray     AB     MRC     100     183     833       Days Hotel and Suites     Fort McMurray     AB     MRC     100     128     128       Cambridge Red Deer Hotel & Conference Centre     Red Deer     AB     MRC     100     181     181       Wingste by Wyndham Regina     Regina     SK     MRC     100     170     170       Residence In Marriott - London     London     SK     MRC     100     170     170       Residence In Marriott Markham     Markham     ON     MRC     100     104     144     144       Hilton Garden Inn Foroto Airport West	Clearwater Residence Hotel – Timberlea	Fort McMurray	AB	MRC	100	66	66
Franklin Suite Hotel     Fort McMurray     AB     MRC     100     75     75       Menit Hotel & Suites     Fort McMurray     AB     MRC     100     160     160       Namad Hotel & Suites     Fort McMurray     AB     MRC     100     164     164       Radisson Hotel & Suites     Fort McMurray     AB     MRC     100     134     134       Vantage Inn and Suites     Fort McMurray     AB     MRC     100     83     83       Days Hotel and Suites     Lloydminster     AB     MRC     100     281     128       Cambridge ReD er Hotel & Conference Centre     Red Deer     AB     MRC     100     181     181       Wingste by Wyndham Regina     Regina     SK     MRC     100     170     170       Residence Inn Mariott – London     ON     MRC     100     170     170       Residence Inn Mariott – Markham     Markham     ON     MRC     100     144     144       Residence Inn Mariott – Markham     Markham     ON     MRC	Clearwater Suite Hotel	Fort McMurray	AB	MRC	100	150	150
Marit Hotel & Suites     Fort McMurray     AB     MRC     100     160     160       Nomad Hotel & Suites     Fort McMurray     AB     MRC     100     154     114       Radiason Hotel & Suites     Fort McMurray     AB     MRC     100     134     134       Marite Jina and Suites     Fort McMurray     AB     MRC     100     183     83       Days Hotel AS Suites     Licydminster     AB     MRC     100     128     128       Cambridge Red Deer Hotel & Conference Centre     Red Deer     AB     MRC     100     181     181       Wingate by Wyndham Regina     Regina     SK     MRC     100     118     118       Saskatoon     SK     MRC     100     170     170       Residence Inn Marriott – London     London     ON     MRC     100     144     144       Hitton Garden Inn Toronto Airport West     Mississauga     ON     MRC     100     100     100       Courtyard Marriott Markham     Markham     ON     MRC	Cortona Residence	Fort McMurray	AB	MRC	100	57	57
Nomad Hotel & Suites     Fort McMurray     AB     MRC     100     164     164       Radisson Hotel & Suites     Fort McMurray     AB     MRC     100     134     134       Vantage Inn and Suites     Loydminster     AB     MRC     100     83     83       Days Hotel and Suites     Loydminster     AB     MRC     100     241     241       Cambridge Red Deer Hotel & Conference Centre     Red Deer     AB     MRC     100     181     181       Wingate by Windham Regina     Regina     SK     MRC     100     128     128       Sakatoon Inn & Conference Centre     Saskatoon     SK     MRC     100     170     170       Residence Inn Marriott - London     London     N     MRC     100     144     144       Residence Inn Marriott - Markham     Markham     ON     MRC     100     144     144       Residence Inn Marriott - Markham     Markham     ON     MRC     100     144     144       Residence Inn Marriott - Markham     Markham	Franklin Suite Hotel	Fort McMurray	AB	MRC	100	75	75
Radisson Hotel & Suites Fort McMurray     Fort McMurray     AB     MRC     100     134     134       Vantage inn and Suites     Fort McMurray     AB     MRC     100     83     833       Days Hotel and Suites     Lloydminster     AB     MRC     100     128     128       Cambridge RED Deer Hotel & Conference Centre     Red Deer     AB     MRC     100     181     181       Temple Gardens Mineral Spa Resort Hotel     Moses Jaw     SK     MRC     100     128     128       Sakatoon Inn & Conference Centre     Saskatoon     SK     MRC     100     170     170       Residence Inn Marriott - London     ON     MRC     100     144     144       Residence Inn Marriott - Markham     ON     MRC     100     100     100       Courtyard Marriott Markham     ON     MRC     100     100     100     100       Courtyard Marriott Markham     ON     MRC     100     100     100     100     100     100     100     100     100     100<	Merit Hotel & Suites	Fort McMurray	AB	MRC	100	160	160
Variage Inn and Suites     Fort McMurray     AB     MRC     100     83     83       Days Hotel and Suites     Lloydminster     AB     MRC     100     128     128       Cambridge Red Deer Hotel & Conference Centre     Red Deer     AB     MRC     100     128     128       Cambridge Red Deer Hotel & Conference Centre     Regina     SK     MRC     100     118     118       Wingate by Wyndham Regina     Regina     SK     MRC     100     257     257       Holiday Inn Winnipeg South     Winnipeg     MB     MRC     100     170     170       Residence Inn Marridt - London     London     NM     MRC     100     144     144       Residence Inn Marridt - Markham     Markham     ON     MRC     100     100     100       Courtyard Marridt Hississauga     ON     MRC     100     144     144       Residence Inn Marridt - Markham     Markham     ON     MRC     100     100     100       Courtyard Marridt Hissisauga     ON     MRC	Nomad Hotel & Suites	Fort McMurray	AB	MRC	100	164	164
Days hotel and SuitesLloydminsterABMRC100128128Cambridge Red Deer Hotel & Conference CentreRed DeerABMRC100241241Temple Gardens Mineral Spa Resort HotelMoose JawSKMRC100181181Image by Wondham ReginaReginaSKMRC100125257Bolt Sakatoon Inn & Conference CentreSaskatoonSKMRC100170170Residence Inn Mariott - LondonLondonONMRC10011658Courtyard Mariott MarkhamMarkhamONMRC100100100Courtyard Mariott MarkiasMarkhamONMRC100100100Courtyard Mariott MississaugaONMRC100162152Residence Inn Mariott - MarkhamMississaugaONMRC100160100Courtyard Mariott MassisaugaONMRC100160100Courtyard Mariott Mariott - MissisaugaONMRC100152152Residence Inn Mariott - MissisaugaONMRC100100100Courtyard Mariott Mariott - MissisaugaONMRC100100100Courtyard Mariott - OttawaONMRC100115115Torne Place Suites by MariottSudburyONMRC100115115Days Inn AS UttesThunder BayONMRC100122122122Days	Radisson Hotel & Suites Fort McMurray	Fort McMurray	AB	MRC	100	134	134
Cambridge Red Deer Hotel & Conference Centre     Red Deer     AB     MRC     100     241     241       Temple Gardens Mineral Spa Resort Hotel     Moose Jaw     SK     MRC     100     181     181       Wingte by Windham Regina     Regina     SK     MRC     100     118     118       Sakatoon Inn & Conference Centre     Saskatoon     SK     MRC     100     170     170       Residence Inn Marriott – London     London     ON     MRC     100     144     144       Residence Inn Marriott – Markham     Markham     ON     MRC     100     100     100       Courtyard Marriott Mississauga     ON     MRC     100     144     144       Hilton Garden Inn Toronto Airport West     Mississauga     ON     MRC     100     100     100       Courtyard Marriott - Marriott - Mississauga     Mississauga     ON     MRC     100     152     152       Residence Inn Marriott - Mississauga     Mississauga     ON     MRC     100     163     364       Hotidga Inn Express	Vantage Inn and Suites	Fort McMurray	AB	MRC	100	83	83
Temple Gardens Mineral Spa Resort Hotel     Moose Jaw     SK     MRC     100     181     181       Wingate by Wyndham Regina     Regina     SK     MRC     100     118     118       Saskatoon Im & Conference Centre     Saskatoon     SK     MRC     100     257     257       Holiday Inn Winnipeg South     Winnipeg     MB     MRC     100     170     170       Residence Inn Marriott - London     London     ON     MRC     100     144     144       Residence Inn Marriott - Markham     Markham     ON     MRC     100     100     100     100       Courtyard Marriott Mississauga     Mississauga     ON     MRC     100     144     144       Hilton Garden Inn Marriott - Mississauga     ON     MRC     100     105	Days Hotel and Suites	Lloydminster	AB	MRC	100	128	128
Wingate by Wyndham Regina     Regina     SK     MRC     100     118     118       Saskatoon Inn & Conference Centre     Saskatoon     SK     MRC     100     257     257       Holiday Inn Winnipeg South     Winnipeg     MB     MRC     100     170     170       Residence Inn Marriott – London     London     ON     MRC     50     116     58       Courtyard Marriott Markham     Markham     ON     MRC     100     144     144       Residence Inn Marriott – Markham     Markham     ON     MRC     100     144     144       Residence Inn Marriott – Markham     Markham     ON     MRC     100     144     144       Hilton Garden Inn Toronto Airport West     Mississauga     ON     MRC     100     100     100     100     100     100     100     100     100     100     100     100     100     100     100     100     100     105     105     105     105     105     105     105     105     105 <td>Cambridge Red Deer Hotel &amp; Conference Centre</td> <td>Red Deer</td> <td>AB</td> <td>MRC</td> <td>100</td> <td>241</td> <td>241</td>	Cambridge Red Deer Hotel & Conference Centre	Red Deer	AB	MRC	100	241	241
SakatoonSKMRC100257257Holiday Inn Winnipeg SouthWinnipegMBMRC100170170Residence Inn Marriott - LondonLondonONMRC5011658Courtyard Marriott MarkhamMarkhamONMRC100144144Residence Inn Marriott - MarkhamMarkhamONMRC100100100Courtyard Marriott MississaugaMississaugaONMRC100152152Residence Inn Marriott - MississaugaMississaugaONMRC100100100Courtyard Marriott - MississaugaMississaugaONMRC100100100Courtyard Marriott - MississaugaONMRC100152152Residence Inn Marriott - MississaugaONMRC100100100Courtyard Marriott - OttawaONMRC100115115Tome Place SuitesOttawaONMRC100115115Tome Place Suites by MarriottSudburyONMRC100100105105Days Inn & SuitesThunder BayONMRC100168168168Leice Caurtyard Marriott Toronto AirportTorontoONMRC100112112Residence Inn by Marriott Toronto AirportTorontoONMRC100137137Toronto AirportTorontoONMRC100137137T	Temple Gardens Mineral Spa Resort Hotel	Moose Jaw	SK	MRC	100	181	181
Heliday Inn Winnipeg SouthWinnipegMBMRC100170170170Residence Inn Marriott – LondonONMRC5011658Courtyard Marriott MarkhamMarkhamONMRC100144144Residence Inn Marriott – MarkhamMarkhamONMRC100100100Courtyard Marriott MississaugaMississaugaONMRC100144144Hitton Garden Inn Toronto Airport WestMississaugaONMRC100152152Residence Inn Marriott – OttawaONMRC100100100100Courtyard Marriott – OttawaOttawaONMRC100163346Hilton Garden Inn and Homewood SuitesOttawaONMRC100115115Days Inn & SuitesOttawaONMRC100105105Days Inn & SuitesThunder BayONMRC100168168Hotel Carlingview Toronto AirportTorontoONMRC100112112Residence Inn by Marriott Toronto AirportTorontoONMRC100168168Hotel Carlingview Toronto AirportTorontoONMRC100116115Toronto AirportTorontoONMRC100112112112Residence Inn by Marriott Toronto AirportTorontoONMRC100168168Hotel Carlingview Toronto AirportToronto<	Wingate by Wyndham Regina	Regina	SK	MRC	100	118	118
Residence Inn Marriott - LondonLondonONMRC5011658Courtyard Marriott MarkhamMarkhamONMRC100144144Residence Inn Marriott - MarkhamMarkhamONMRC100100100Courtyard Marriott MississaugaMississaugaONMRC100144144Hilton Garden Inn Toronto Airport WestMississaugaONMRC100152152Residence Inn Marriott - OttawaOttawaONMRC100100100Courtyard Marriott - OttawaOttawaONMRC100100100Courtyard Marriott - OttawaOttawaONMRC100346346Holday Inn ExpressOttawaONMRC100115115Towne Place Suites by MarriottSuburyONMRC100100100Days Inn & SuitesThunder BayONMRC100168168Helt Carlingview Toronto AirportTorontoONMRC100112112Residence Inn by Marriott Toronto AirportTorontoONMRC100137137Toronto AirportTorontoONMRC100144144Caurtyard by Marriott Toronto AirportTorontoONMRC100112112Residence Inn by Marriott Toronto AirportTorontoONMRC100137137Toronto AirportTorontoONMRC10	Saskatoon Inn & Conference Centre	Saskatoon	SK	MRC	100	257	257
Courtyard Marriott MarkhamMarkhamONMRC100144144Residence Inn Marriott – MarkhamMarkhamONMRC100100100Courtyard Marriott MississaugaMississaugaONMRC100144144Hilton Garden Inn Toronto Airport WestMississaugaONMRC100152152Residence Inn Marriott – MississaugaMississaugaONMRC100100100100Courtyard Marriott – MississaugaONMRC100100100100100Courtyard Marriott – MississaugaONMRC100100100100100Courtyard Marriott – OttawaOttawaONMRC100346346Holiday Inn ExpressOttawaONMRC100105105105Days Inn & SuitesThunder BayONMRC100105105105Days Inn NorthThonder BayONMRC100112112112Courtyard Marriott Toronto AirportTorontoONMRC100137137137Toronto Airport Marriott Toronto AirportTorontoONMRC100144144Courtyard Marriott VaughanVaughanONMRC100112112112Residence Inn by Marriott Toronto AirportTorontoONMRC100137137137Toronto Airport Marriott VaughanVaughanONMRC </td <td>Holiday Inn Winnipeg South</td> <td>Winnipeg</td> <td>MB</td> <td>MRC</td> <td>100</td> <td>170</td> <td>170</td>	Holiday Inn Winnipeg South	Winnipeg	MB	MRC	100	170	170
Residence Inn Marriott – MarkhamMarkhamONMRC100100Courtyard Marriott MississaugaMississaugaONMRC100144144Hilton Garden Inn Toronto Airport WestMississaugaONMRC100152152Residence Inn Marriott – MississaugaMississaugaONMRC100100100Courtyard Marriott – OttawaOttawaONMRC100100100Courtyard Marriott – OttawaOttawaONMRC100346346Holiday Inn ExpressOttawaONMRC100115115Towne Place Suites by MarriottSudburyONMRC100105105Days Inn & SuitesThunder BayONMRC1009292Courtyard by Marriott Toronto AirportTorontoONMRC100112112Courtyard by Marriott Toronto AirportTorontoONMRC100168168Hotel Carlingview Toronto AirportTorontoONMRC100137137Toronto AirportTorontoONMRC100144144Courtyard Marriott VaughanVaughanONMRC100168168Hotel Carlingview Toronto AirportTorontoONMRC100137137Toronto AirportTorontoONMRC100144144Courtyard Marriott VaughanVaughanONMRC100144 </td <td>Residence Inn Marriott – London</td> <td>London</td> <td>ON</td> <td>MRC</td> <td>50</td> <td>116</td> <td>58</td>	Residence Inn Marriott – London	London	ON	MRC	50	116	58
Courtyard Marriott MississaugaMississaugaONMRC100144144Hilton Garden Inn Toronto Airport WestMississaugaONMRC100152152Residence Inn Marriott - MississaugaMississaugaONMRC100100100Courtyard Marriott - OttawaOttawaONMRC100100100Courtyard Marriott - OttawaOttawaONMRC100346346Hilton Garden Inn and Homewood SuitesOttawaONMRC100115115Towne Place Suites by MarriottSudburyONMRC100105105Days Inn & SuitesThunder BayONMRC1009292Days Inn NethThunder BayONMRC100168168Hotel Carlingview Toronto AirportTorontoONMRC100112112Toronto AirportTorontoONMRC100137137Toronto AirportTorontoONMRC100137137Toronto AirportTorontoONMRC100144144Caurtyard Marriott VaughanVaughanONMRC100143145Caurtyard Mariott VaughanVaughanONMRC100137137Courtyard Mariott VaughanVaughanONMRC100144144Cambridge Suites Hotel HalifaxHalifaxNSMRC100203203 <tr< td=""><td>Courtyard Marriott Markham</td><td>Markham</td><td>ON</td><td>MRC</td><td>100</td><td>144</td><td>144</td></tr<>	Courtyard Marriott Markham	Markham	ON	MRC	100	144	144
Hitn Garden Inn Toronto Airport WestMississaugaONMRC100152152Residence Inn Marriott - OttawaOttawaONMRC100100100Courtyard Marriott - OttawaOttawaONMRC5018392Hilton Garden Inn and Homewood SuitesOttawaONMRC100346346Holiday Inn ExpressOttawaONMRC100115115Towne Place Suites by MarriottSudburyONMRC100105105Days Inn & SuitesThunder BayONMRC1009292Days Inn & SuitesThunder BayONMRC100168168Hotel Carlingview Toronto AirportTorontoONMRC100112112Residence Inn by Marriott Toronto AirportTorontoONMRC100137137Toronto Airport MarriottTorontoONMRC100144444Caurtyard Marriott YaughanVaughanONMRC100200200Cher Price George HotelHalifaxNSMRC100145145Days Inn and SuitesYellowknifeNTMRC1008080	Residence Inn Marriott – Markham	Markham	ON	MRC	100	100	100
Residence Inn Marriott – MississaugaMississaugaONMRC100100100Courtyard Marriott – OttawaOttawaONMRC5018392Hilton Garden Inn and Homewood SuitesOttawaONMRC100346346Holiday Inn ExpressOttawaONMRC100115115Towne Place Suites by MarriottSudburyONMRC100105105Days Inn & SuitesThunder BayONMRC1009292Days Inn NorthThunder BayONMRC100168168Hotel Carlingview Toronto AirportTorontoONMRC100112112Residence Inn by Marriott Toronto AirportTorontoONMRC100137137Toronto AirportTorontoONMRC100144144Courtyard Marriott VaughanVaughanONMRC100200200Courtyard Marriott VaughanVaughanONMRC100145145Cambridge Suites Hotel HalifaxHalifaxNSMRC100145145Days Inn ad SuitesYellowknifeNTMRC1008080	Courtyard Marriott Mississauga	Mississauga	ON	MRC	100	144	144
Courtyard Marriott - OttawaOttawaONMRC5018392Hilton Garden Inn and Homewood SuitesOttawaONMRC100346346Holiday Inn ExpressOttawaONMRC100115115Towne Place Suites by MarriottSudburyONMRC100105105Days Inn & SuitesThunder BayONMRC1009292Days Inn & SuitesThunder BayONMRC1009292Courtyard by Marriott Toronto AirportTorontoONMRC100168168Hotel Carlingview Toronto AirportTorontoONMRC100112112Residence Inn by Marriott Toronto AirportTorontoONMRC100137137Toronto AirportTorontoONMRC100144144Cambridge Suites Hotel HalifaxHalifaxNSMRC100203203Cambridge Suites Hotel HalifaxHalifaxNSMRC100145145Days Inn and SuitesYellowknifeNTMRC100145145	Hilton Garden Inn Toronto Airport West	Mississauga	ON	MRC	100	152	152
Hiton Garden Inn and Homewood SuitesOttawaONMRC100346346Holiday Inn ExpressOttawaONMRC100115115Towne Place Suites by MarriottSudburyONMRC100105105Days Inn & SuitesThunder BayONMRC1009292Days Inn NorthThunder BayONMRC1009292Courtyard by Marriott Toronto AirportTorontoONMRC100168168Hotel Carlingview Toronto AirportTorontoONMRC100112112Residence Inn by Marriott Toronto AirportTorontoONMRC100137137Toronto Airport MarriottTorontoONMRC100144144Caurbridge Suites Hotel HalifaxHalifaxNSMRC100203203Cambridge Suites Hotel HalifaxHalifaxNSMRC100145145Days Inn ad SuitesYellowknifeNTMRC100106106	Residence Inn Marriott – Mississauga	Mississauga	ON	MRC	100	100	100
Holiday Inn ExpressOttawaONMRC100115115Towne Place Suites by MarriottSudburyONMRC100105105Days Inn & SuitesThunder BayONMRC1009292Days Inn NorthThunder BayONMRC1009292Courtyard by Marriott Toronto AirportTorontoONMRC100168168Hotel Carlingview Toronto AirportTorontoONMRC100112112Residence Inn by Marriott Toronto AirportTorontoONMRC100137137Toronto Airport MarriottTorontoONMRC100144444Courtyard Marriott VaughanVaughanONMRC100200200Courbyard By Suites Hotel HalifaxHalifaxNSMRC100203203Cambridge Suites Hotel SydneySydneyNSMRC100145145Days Inn and SuitesYellowknifeNTMRC1008080Stanton Suites HotelYellowknifeNTMRC100106106	Courtyard Marriott – Ottawa	Ottawa	ON	MRC	50	183	92
Towne Place Suites by MarriottSudburyONMRC100105105Days Inn & SuitesThunder BayONMRC1009292Days Inn NorthThunder BayONMRC1009292Courtyard by Marriott Toronto AirportTorontoONMRC100168168Hotel Carlingview Toronto AirportTorontoONMRC100112112Residence Inn by Marriott Toronto AirportTorontoONMRC100137137Toronto AirportTorontoONMRC100144444Caurtyard Marriott VaughanVaughanONMRC100200200Courtyard Marriott VaughanHalifaxNSMRC100203203Cambridge Suites Hotel HalifaxHalifaxNSMRC100145145Days Inn and SuitesYellowknifeNTMRC1008080	Hilton Garden Inn and Homewood Suites	Ottawa	ON	MRC	100	346	346
Days Inn & SuitesThunder BayONMRC1009292Days Inn NorthThunder BayONMRC1009292Courtyard by Marriott Toronto AirportTorontoONMRC100168168Hotel Carlingview Toronto AirportTorontoONMRC100112112Residence Inn by Marriott Toronto AirportTorontoONMRC100137137Toronto AirportTorontoONMRC100137137Toronto AirportTorontoONMRC100144444Cautyard Marriott VaughanVaughanONMRC100200200Courtyard Marriott VaughanVaughanNSMRC100203203Cambridge Suites Hotel HalifaxHalifaxNSMRC100145145Days Inn and SuitesYellowknifeNTMRC1008080Stanton Suites HotelYellowknifeNTMRC100106106	Holiday Inn Express	Ottawa	ON	MRC	100	115	115
Days Inn NorthThunder BayONMRC1009292Courtyard by Marriott Toronto AirportTorontoONMRC100168168Hotel Carlingview Toronto AirportTorontoONMRC100112112Residence Inn by Marriott Toronto AirportTorontoONMRC100137137Toronto AirportTorontoONMRC100137137Toronto AirportTorontoONMRC100144444Courtyard Marriott VaughanVaughanONMRC100144144Cambridge Suites Hotel HalifaxHalifaxNSMRC100200200The Prince George HotelHalifaxNSMRC100145145Days Inn and SuitesYellowknifeNTMRC1008080Stanton Suites HotelYellowknifeNTMRC100106106	Towne Place Suites by Marriott	Sudbury	ON	MRC	100	105	105
Courtyard by Marriott Toronto AirportTorontoONMRC100168168Hotel Carlingview Toronto AirportTorontoONMRC100112112Residence Inn by Marriott Toronto AirportTorontoONMRC100137137Toronto Airport MarriottTorontoONMRC95424403Courtyard Marriott VaughanVaughanONMRC100144144Cambridge Suites Hotel HalifaxHalifaxNSMRC100200200The Prince George HotelHalifaxNSMRC100145145Days Inn and SuitesYellowknifeNTMRC1008080Stanton Suites HotelYellowknifeNTMRC100106106	Days Inn & Suites	Thunder Bay	ON	MRC	100	92	92
Hotel Carlingview Toronto AirportTorontoONMRC100112112Residence Inn by Marriott Toronto AirportTorontoONMRC100137137Toronto Airport MarriottTorontoONMRC95424403Courtyard Marriott VaughanVaughanONMRC100144144Cambridge Suites Hotel HalifaxHalifaxNSMRC100200200The Prince George HotelHalifaxNSMRC100203203Cambridge Suites Hotel SydneySydneyNSMRC100145145Days Inn and SuitesYellowknifeNTMRC1008080Stanton Suites HotelYellowknifeNTMRC100106106	Days Inn North	Thunder Bay	ON	MRC	100	92	92
ResidenceToronto AirportTorontoONMRC100137137Toronto Airport MarriottTorontoONMRC95424403Courtyard Marriott VaughanVaughanONMRC100144144Cambridge Suites Hotel HalifaxHalifaxNSMRC100200200The Prince George HotelHalifaxNSMRC100203203Cambridge Suites Hotel SydneySydneyNSMRC100145145Days Inn and SuitesYellowknifeNTMRC1008080Stanton Suites HotelYellowknifeNTMRC100106106	Courtyard by Marriott Toronto Airport	Toronto	ON	MRC	100	168	168
Toronto Airport MarriottTorontoONMRC95424403Courtyard Marriott VaughanVaughanONMRC100144144Cambridge Suites Hotel HalifaxHalifaxNSMRC100200200The Prince George HotelHalifaxNSMRC100203203Cambridge Suites Hotel SydneySydneyNSMRC100145145Days Inn and SuitesYellowknifeNTMRC1008080Stanton Suites HotelYellowknifeNTMRC100106106	Hotel Carlingview Toronto Airport	Toronto	ON	MRC	100	112	112
Courtyard Marriott VaughanVaughanONMRC100144144Cambridge Suites Hotel HalifaxHalifaxNSMRC100200200The Prince George HotelHalifaxNSMRC100203203Cambridge Suites Hotel SydneySydneyNSMRC100145145Days Inn and SuitesYellowknifeNTMRC1008080Stanton Suites HotelYellowknifeNTMRC100106106	Residence Inn by Marriott Toronto Airport	Toronto	ON	MRC	100	137	137
Cambridge Suites Hotel HalifaxHalifaxNSMRC100200200The Prince George HotelHalifaxNSMRC100203203Cambridge Suites Hotel SydneySydneyNSMRC100145145Days Inn and SuitesYellowknifeNTMRC1008080Stanton Suites HotelYellowknifeNTMRC100106106	Toronto Airport Marriott	Toronto	ON	MRC	95	424	403
Cambridge Suites Hotel HalifaxHalifaxNSMRC100200200The Prince George HotelHalifaxNSMRC100203203Cambridge Suites Hotel SydneySydneyNSMRC100145145Days Inn and SuitesYellowknifeNTMRC1008080Stanton Suites HotelYellowknifeNTMRC100106106	Courtyard Marriott Vaughan	Vaughan	ON	MRC	100	144	144
The Prince George HotelHalifaxNSMRC100203203Cambridge Suites Hotel SydneySydneyNSMRC100145145Days Inn and SuitesYellowknifeNTMRC1008080Stanton Suites HotelYellowknifeNTMRC100106106	Cambridge Suites Hotel Halifax	-	NS	MRC	100	200	200
Cambridge Suites Hotel SydneySydneyNSMRC100145145Days Inn and SuitesYellowknifeNTMRC1008080Stanton Suites HotelYellowknifeNTMRC100106106	The Prince George Hotel	Halifax	NS	MRC	100	203	203
Days Inn and SuitesYellowknifeNTMRC1008080Stanton Suites HotelYellowknifeNTMRC100106106	Cambridge Suites Hotel Sydney	Sydney	NS	MRC	100	145	145
Stanton Suites Hotel Yellowknife NT MRC 100 106 106	Days Inn and Suites						
	Stanton Suites Hotel						
	TOTAL HOTEL					5,903	5,666

# TAKING DECISIVE ACTION TOGETHER

You never get anywhere standing still. You take decisive action. For us, the best opportunities come from working together. Drawing on all our talents. All our resources. Acting as one. Our interdisciplinary team is exceptionally skilled at working together to examine the real estate market to find the best opportunities for our tenants, partners and our investors. We never stop seeking opportunities to increase our portfolio value through diversification. And when we find them, we're already poised to take action. New acquisitions. Large-scale development projects. Thoughtful capital improvements. Enhanced tenant services. We actively create opportunities to acquire, enhance and develop our portfolio, always with a view to increasing value for our investors.

### THE MORGUARD GROUP

Morguard is a fully integrated real estate company with a diversified, high-quality portfolio of assets across North America. We have built our business with strong leadership, proven management and significant long-term growth for over 45 years. As of December 31, 2019, Morguard had \$21.3 billion of total assets under management, directly owns 207 properties, and employed 1,500 real estate professionals in 13 offices throughout North America.

Publicly Traded Real Estate Company	Morguard Corporation
Publicly Traded Real Estate Investment Trusts	Morguard REIT Morguard North American Residential REIT
Real Estate Advisory Company	Morguard
Investment Management Company	Lincluden

# CORPORATE INFORMATION

### **BOARD OF DIRECTORS**

Chris J. Cahill<sup>3</sup> Chief Executive Officer Deputy, Accor Hotels

**David A. King**<sup>2, 4</sup> Vice Chairman Corporate Director

**Timothy J. Murphy**<sup>2, 3</sup> Partner, McMillan LLP

Michael S. Robb<sup>1, 3</sup> Corporate Director

**Bruce K. Robertson**<sup>1, 2, 4</sup> Vice President, Investments The Woodbridge Company Limited

K. Rai Sahi<sup>₄</sup> Chairman and <u>Chief</u> Executive Officer

Angela Sahi Senior Vice President

L. Peter Sharpe<sup>1, 3, 4</sup> Corporate Director

### 1 Audit Committee

2 Human Resources, Compensation and Pension Committee

- 3 Corporate Governance and Nominating Committee
- 4 Investment Committee

### EXECUTIVE DIRECTORY

**K. Rai Sahi** Chairman and Chief Executive Officer

**Paul Miatello** Senior Vice President, Chief Financial Officer

**Beverley G. Flynn** Senior Vice President, General Counsel and Secretary

Angela Sahi Senior Vice President

Christopher A. Newman Chief Financial Officer Morguard North American Residential REIT

Andrew Tamlin Chief Financial Officer Morguard REIT

W. Scott MacDonald Executive Vice President, Retail Morguard Investments Limited

Tullio Capulli Senior Vice President, Asset and Property Management, Office & Industrial, Eastern Canada Morguard Investments Limited

Tom Johnston Senior Vice President Asset and Property Management, Western Canada Morguard Investments Limited

Margaret Knowles Senior Vice President, Development Morguard Investments Limited

Pamela McLean Senior Vice President, Finance, and Chief Financial Officer, Services Morguard Investments Limited **INVESTOR INFORMATION** 

**Sanjay Rateja** Vice President, Operations – Hotels

John Talano Senior Vice President, Operations (U.S.) Morguard North American Residential REIT

Robert McFarlane Vice President, Internal Audit

**Brian Athey** Vice President, Development

Patrick Seward Vice President, Planning and Corporate Development

Robert Wright Vice President Registered Office 55 City Centre Drive Suite 1000 Mississauga, ON L5B 1M3

T 905-281-3800 info@morguard.com Transfer Agent Computershare Trust Company of Canada 1-800-564-6253 www.computershare.com

Auditors Ernst & Young LLP

**Principal Bankers** Royal Bank of Canada Toronto-Dominion Bank

Share Listing Toronto Stock Exchange

Symbol MRC

Investor Relations Visit our website at www.morguard.com or view our filings on SEDAR at www.sedar.com.

Annual Shareholder Meeting

Wednesday May 6, 2020 at 10:30 a.m. Rattlesnake Point Golf Club 5407 Regional Road 25 Milton, ON L9T 2X5

### For additional information, contact:

**Paul Miatello** Senior Vice President, Chief Financial Officer

Beverley G. Flynn Senior Vice President, General Counsel and Secretary

T 905-281-3800 info@morguard.com

### MORGUARD CORPORATION

55 City Centre Drive Suite 1000 Mississauga, ON L5B 1M3 905-281-3800

MORGUARD.COM